



LUXURY ON A WHOLE NEW LEVEL

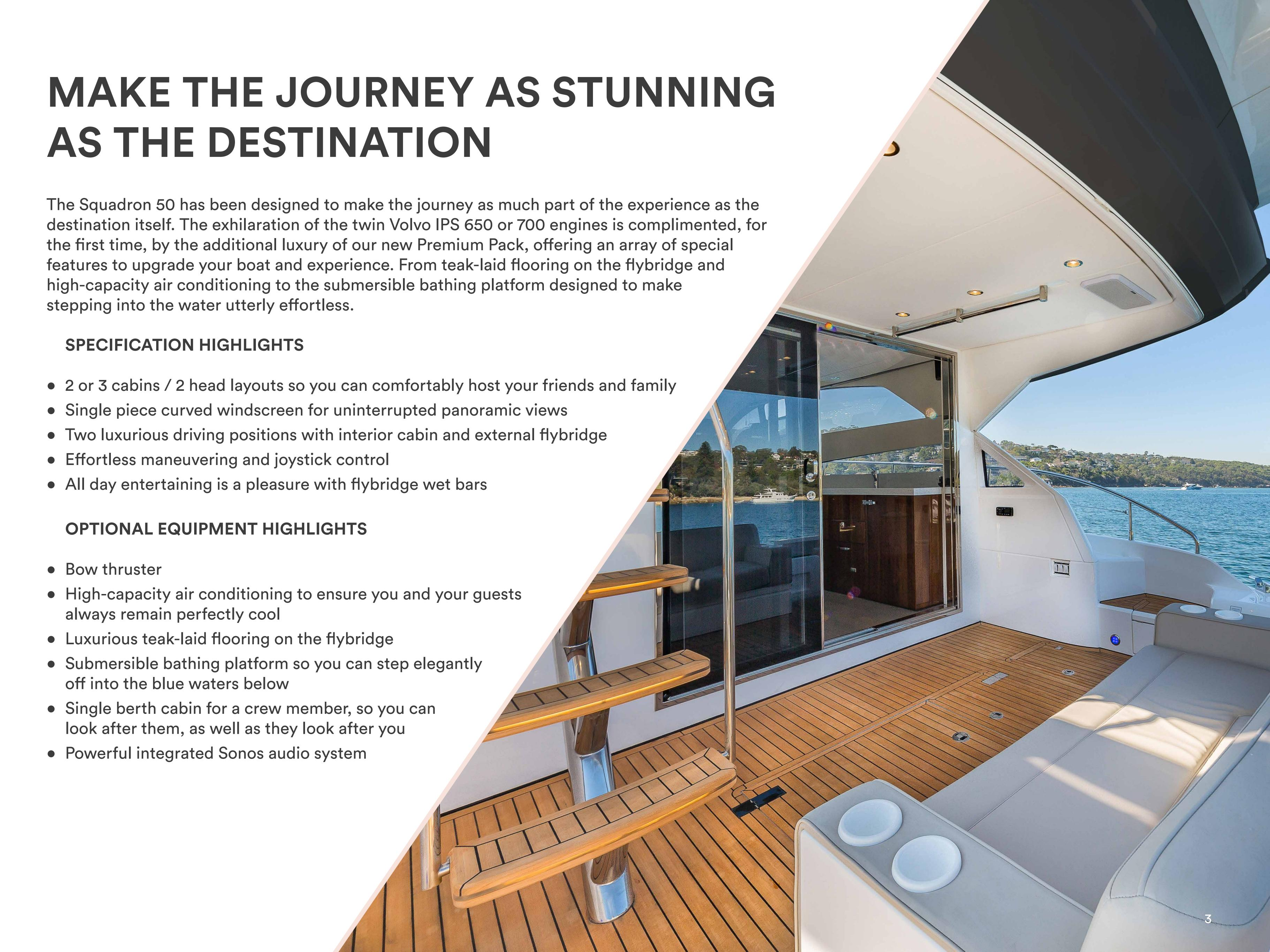




## DON'T JUST CRUISE, FLY

### Designed for relaxation, built for exhilaration

Our Squadron range has always raised the bar when it comes to luxury and excitement. The Squadron 50 is no exception. The beautifully designed flybridge takes the thrill of driving to a whole new level, while in the same breath providing all the space you need to enjoy a relaxing alfresco breakfast around the teak dining table or simply laze beneath azure skies. Below the striking anthracite roof you find the luxurious interior saloon and cabins, expertly designed using contemporary colours to ensure understated elegance wherever you are on board.





# SPECIAL IN EVERY WAY IMAGINABLE














# THE FINAL WORD ON LUXURY, IS YOURS

Our passionate team of interior designers have spent years refining and perfecting a set of themes and colour schemes to subtly compliment both your life on land, and on sea.

Perhaps you will fall for the warm, rich yellows that nod gracefully to the sun drenched lemon orchards of Sicily, or the deep oceanic blues with gentle swirls of muted greys that sing in perfect harmony with the very sea itself?

Whatever your preference, you'll know our themes and palettes have been created to stand the test of time.

For any help and guidance on finding the perfect theme for you, simply contact your local dealership.

#### SQUADRON SO

## MAKING EVERY MILLIMETRE MATTER

#### PRINCIPAL DIMENSIONS

Length overall (incl. pulpit):

Beam (incl. gunwale):

Draft

Airdraft

Berths

Dry weight (approx.)

Fuel capacity

Water capacity (incl. calorifier)

Type approval

Capacity

51'4" (15.64m)

14'2" (4.32m)

3'10" (1.17m) unloaded

18'2" (5.55m)

4 - 7

13.28 imp. tons / 14.88 US tons (13,500kg)

288 gallons / 346 gallons (1,309 litres)

106 gallons / 127 gallons (482 litres)

CE Category B

16 people

#### **ENGINES AND PERFORMANCE**

#### Twin Volvo Penta IPS650 D6-480

Max. speed: 31 knots Max. power: 960 hp

Drive: IPS
Fuel: Diesel

#### Twin Volvo Penta IPS700 D8-550


Max. speed: 32 knots Max. Power: 1100 hp

Drive: IPS

Fuel: Diesel



MAIN DECK



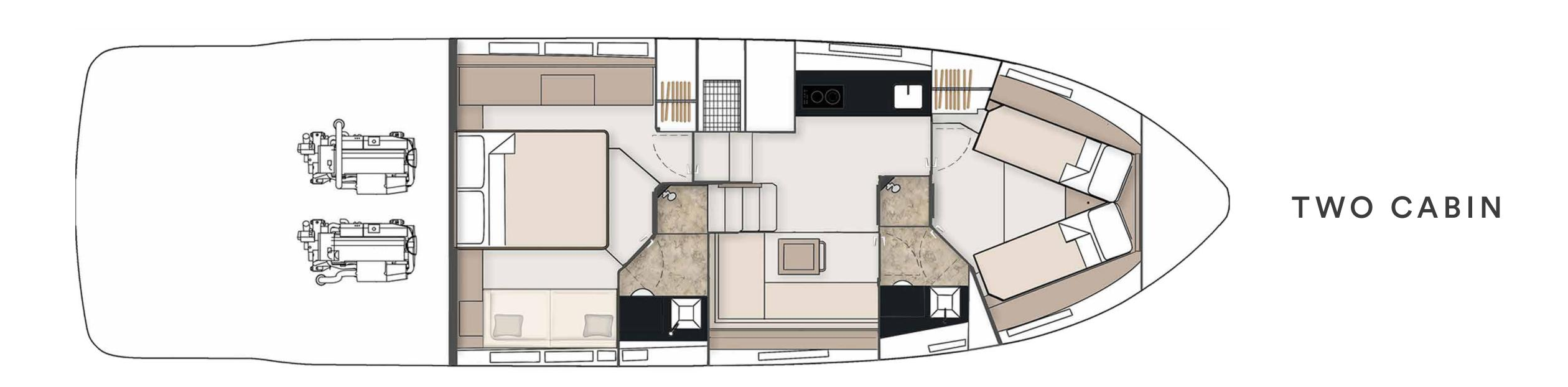
FLYBRIDGE

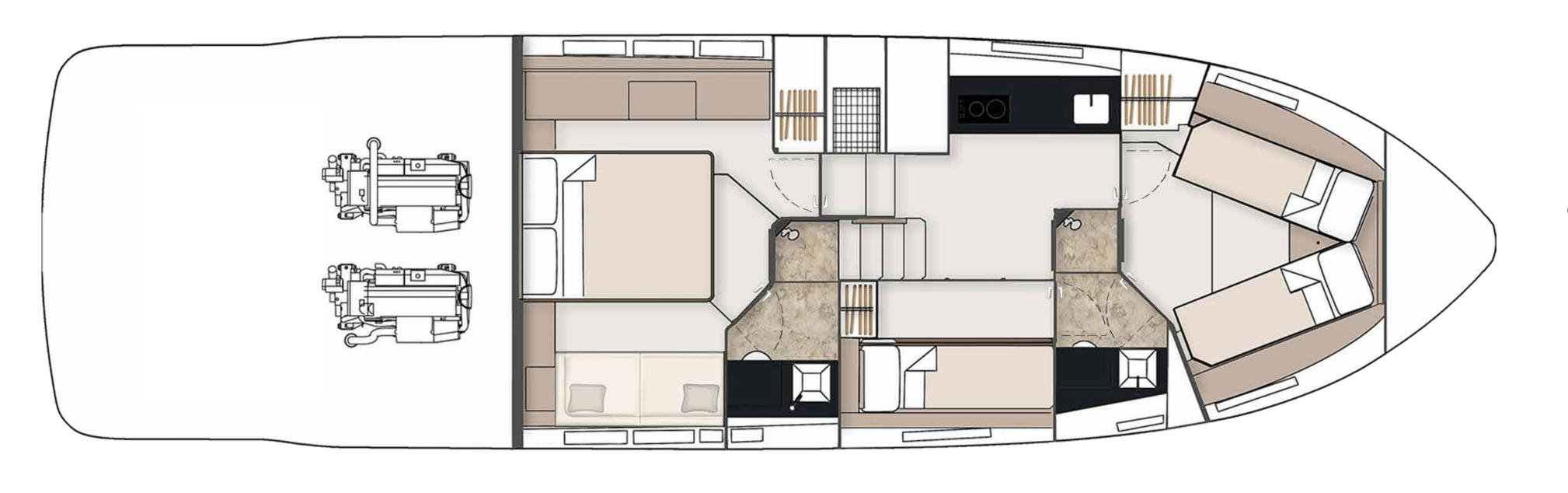


MAIN DECK

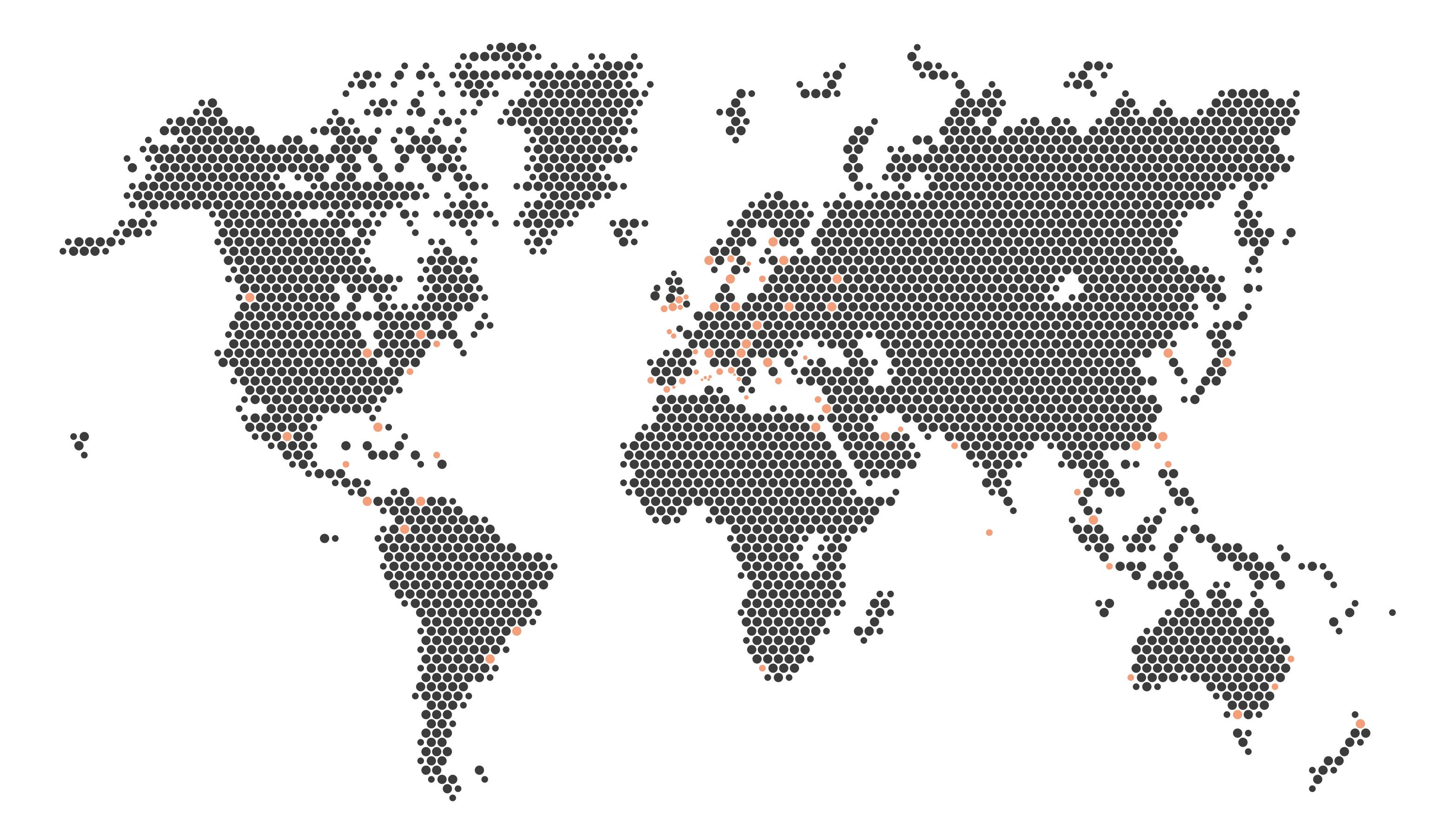
## LOWER DECK







THREE CABIN



## FROM DEALERSHIP, TO FRIENDSHIP

As you'd expect, each and every one of our appointed Fairline dealers around the world is a faultless professional who'll work tirelessly to provide you with a yacht that's perfect in every way imaginable.

However, what really sets them apart is their dedication to looking after you like a trusted friend and member of the Fairline family, right from the very first moment you speak.

To speak to your nearest Fairline dealer, visit: fairline.com

# DON'T JUST READ ABOUT IT, EXPERIENCE IT

At Fairline we know nothing compares to actually stepping on board. So, once you've had a chance to peruse the deck plans and fall in love with its stunning lines, why not contact your local dealer to arrange a personal tour?





#### fairline.com

© FAIRLINE YACHTS LTD 2022. ALL RIGHTS RESERVED. FAIRLINE AND SQUADRON ARE REGISTERED TRADEMARKS OF FAIRLINE YACHTS LTD. TOGETHER WITH ALL TEXT AND IMAGES CONTAINED IN THIS PUBLISHED MATERIAL, THEY ARE PROTECTED BY COPYRIGHT AND MAY NOT BE PRODUCED IN ANY FORM WITHOUT THE EXPRESS WRITTEN PERMISSION OF THE COPYRIGHT OWNERS. Published by Fairline Yachts constantly seek ways of improving specifications, design and production. Therefore, alterations take place on a continuous basis. Whilst every effort is made to produce up-to-date literature, the descriptions, specifications, illustrations and photographs in this brochure should not be regarded as a definitive guide to current specifications, nor does it constitute an offer for the sale of any particular boat. Appointed dealers are not agents of Fairline Yachts Ltd & are not authorised to commit Fairline Yachts Ltd by any express or implied undertaking or representation.

Performance estimates are given in good faith, but are in no way guaranteed for any particular boat. Dirt on the bottom of the boat, damage to propellers, engine tuning, external water and the weight of crew, fuel and water carried can all adversely affect performance. For these and other reasons we can give no performance guarantees.